FINDING FEEDBACK ON CANVAS ASSIGNMENTS

THE DIFFERENCE BETWEEN COMMENTS AND ANNOTATIONS

Instructors often report that students encounter challenges to finding feedback on Canvas assignments. Sharing feedback is an essential part to maintaining a positive learner/instructor experience. Below are the steps to finding comments and annotations on graded assignments.

Finding Comments

Modules

Grades

People

(6)

ഷ

UNIVERSITY of SOUTH FLORIDA

Go to the **Grades** section of the course navigation menu.

02

01

If a comment has been posted to your assignment, a small discussion icon will appear to the right of your assignment with a number indicating how many comments exist. Select the **discussion icon** and the comments panel will open to view the details.

Course	Arrange By				
A Presentation Demo Cour $$	Due Date		~	Apply	
Name	Due	Status	Score		
Impressionism: Assignment 1 Assignments			8 / 10		
Feedback	×				
Attempt 1 Feedback:	₽				
Jul 10 at 1:11pm					
Check the annotations. - Arleer	n Janz				

Developed by Digital Learning, USF Innovative Education



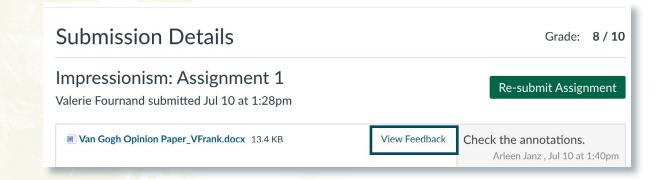
Finding Annotations

Annotations placed directly on an assignment submission are accessible through the **View Feedback** link.

This time, on the grades page, select the **title of the assignment**.

Course	Arrange By				
A Presentation Demo Cour $$	Due Date		\sim	Apply	
Name	Due	Status	Score		

The comments you may see on the **Submissions Details** page are generalized comments, but to see annotated feedback on the actual submission, select **View Feedback**.



Developed by Digital Learning, USF Innovative Education

02





03

The assignment submission will open and annotations will be visible.

Van Gogh Opinion Paper

Victoria Frank

7/10/2023

Instructor: A. Janz

It's clear you're impressed with Van Gogh, but I would love to see more first person expression, rather than 3rd person essay style.

Title: Van Gogh's Artwork: A Timeless Tapestry of Emotion and Expression

Vincent van Gogh, one of the most celebrated artists in history, left behind a remarkable legacy that continues to captivate and inspire generations. His artwork, characterized by vibrant colors, bold brushstrokes, and emotive compositions, stands as a testament to the power of

Viewing Feedback on a Mobile Device

The student experience will vary if they are accessing assignments and feedback through the Canvas App on a mobile device. Below are the steps to finding feedback on an Apple device.

Go to the **Grades** section of the course navigation menu.

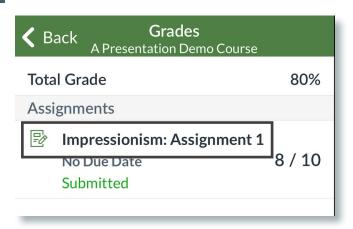
Home Front Page	>
Announcements	>
Es Syllabus	>
🖧 Modules	>
III Grades	>
& People	>
상 Microsoft Teams classes	Đ
Dashboard Calendar To Do Notifications	⊡ ⊠ Inbox

Developed by Digital Learning, USF Innovative Education



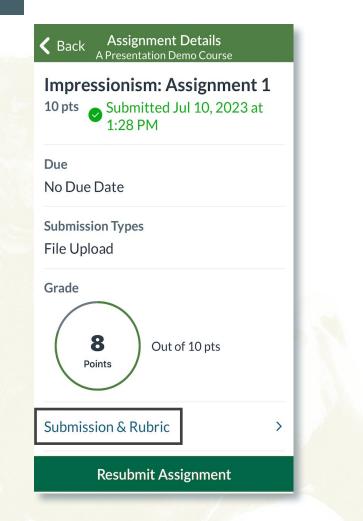
02

Select the assignment name on which you want to check feedback.



03

Select Submission & Rubric to view feedback.



Developed by Digital Learning, USF Innovative Education



04

Annotations will be embedded in the assignment submission. Comments are viewable in the window below the assignment.

	ıbmission nism: Assignment 1	Q	Û		
Jul 10, 2023 at 1:28 PM					
Van Gogh Opinion Paper Victoria Frank 7/10/2023 Instructor: A. Janz Title: Van Gogh's Artwork: A Timeless Tapestry of Emotion and Expression Vincent van Gogh, one of the most celebrated artists in history, left behind a remarkable legacy that continues to captivate and inspire generations. His artwork, characterized by vibrant colors, bold brushstrokes, and emotive compositions, stands as a testament to the power of artistic expression. Van Gogh's unique style and his ability to infuse his works with profound emotion make him an icon of post-impressionism. Each stroke on the canvas tells a story, revealing the artist's inner turmoil, his unyielding passion, and his unwavering commitment to art as a means of self-expression.					
Comments	Files (1)	Rubr			
	Valerie Fo				
	an Gogh Opinio 1 KB	n Paper_	_V		
Check the an	1∙4∩ PM לב 2002				

Developed by Digital Learning, USF Innovative Education